### **East African Scholars Journal of Engineering and Computer Sciences**



Abbreviated Key Title: East African Scholars J Eng Comput Sci ISSN: 2617-4480 (Print) & ISSN: 2663-0346 (Online) Published By East African Scholars Publisher, Kenya

Volume-3 | Issue-5 | May-2020 |

DOI: 10.36349/easjecs.2020.v03i05.001

#### Research Article

# Similarity Analysis of Mass and Heat Transfer of FHD Steady Flow of Nanofluid Incorporating Magnetite Nanoparticles (Fe3O4)

A.S. Rashed\*<sup>1</sup>, E.H. Nasr<sup>2</sup> and M.M. Kassem<sup>1</sup>

<sup>1</sup>Department of Physics and Engineering Mathematics, Faculty of Engineering, Zagazig university, Egypt <sup>2</sup>Delta Higher Institute for Engineering and Technology, Mansoura, Egypt

#### **Article History**

Received: 18.04.2020 Accepted: 25.05.2020 Published: 28.05.2020

#### Journal homepage:

https://www.easpublisher.com/easjecs



**Abstract:** Similarity analysis was created to study the properties of heat and mass transfer of ferro hydro dynamic (FHD) of steady nanofluid flow incorporating magnetite (Fe3O4) nanoparticles. A variable magnetic source is located at the end of a vertical plate immersed in the fluid which is responsible for generating the magnetic field affecting the FHD flow. The group method was employed to remodel the governing system into an ordinary differential equation system. The recent research was inspired by examining the effect of three parameters, including the volume fraction of nanoparticles  $\phi$ , the magnetic field strength of the source  $\gamma$ , and the ambient temperature difference ratio [ $\gamma$ ] \_T. The results showed that both velocity components decrease inside the boundary layer when  $\phi$  and  $\gamma$ \_T increase and slightly increase when  $\gamma$  values increase. The shear stress and temperature distribution of the fluid inside the layer decrease when  $\phi$  increases while both increase when the other parameters increase. On the other hand, the heat flux increases only when  $\phi$  values increase.

Keywords: Ferro-hydrodynamic; Nanofluids, Group Method.

Copyright © 2020 The Author(s): This is an open-access article distributed under the terms of the Creative Commons Attribution 4.0 International License (CC BY-NC 4.0) which permits unrestricted use, distribution, and reproduction in any medium for non-commercial use provided the original author and source are credited.

#### INTRODUCTION

Nanofluid, a name coined by Dr.choi at the Argonne National Laboratory to describe a fluid consisting of solid nanoparticles with a size of less than 100 nm suspended on it, usually with solid volume fractions of less than 4%. Nanofluids are synthesized by metal and metal oxides suspended nanoparticles. The word "nanomaterials" includes a broad variety of including nanocrystalline materials, nanocomposites, nanotubes of carbon, and quantum (Pal, S. et al., 2011). Described thermomagnetic based ferrofluid to microfluidic applications. Aminfar, H. et al., (2012) studied hydrothermal simulation of the two-phase model conducting an electrically conductive ferrofluid Sheikholeslami, M., & Ganji, D. D. (2014). Studied the induced ferrohydrodynamic effects by magnetohydrodynamic flows on ferrofluid flow and heat transfer (Ghasemian, M. et al., 2015) studied the heat transfer features of Fe<sub>2</sub>O<sub>3</sub> ferrofluid flowing under alternating and constant magnetic fields using a minichannel model (Sheikholeslami, M. et al., 2015). Used a magnetic source to show heat transfer and ferrofluid flow in a semi-annulus domain as thermal radiation. In (Majeed, A. et al., 2016) the authors studied the effect of a variable magnetic field to show the forced convection Majeed, A. et al., (2016). In the presence of a dipole and a prescribed heat flux, studied heat transfer and unsteady ferromagnetic liquid flow over a stretch sheet Goshayeshi, H. R. *et al.*, (2016). Used pulsating heat pipe to research the effect of particle size and form on ferro-nanofluid heat transfer Sun, X. H. *et al.*, (2019) studied the transfer of isotropic heat and natural convection in the presence of a magnetic field in a ferro-nanofluid. Monroe *et al.*, (2019) studied the ability of a ferro-nanofluid to pass heat within pipes.

Several approaches have been employed to study different applications of fluid dynamics and evolutionary equations that model ocean and shallow water waves. These methods include finite volume (Ghasemian, M. et al., 2015; Sharifi, A. et al., 2019; & Nessab, W. et al., 2019), control volume based finite element method (Aminfar, H. et al., D. D. Sheikholeslami, M., & Ganji, Sheikholeslami, M. et al., 2015; & Sheikholeslami, M. et al., 2016), incompressible Smoothed Particles Hydrodynamics (ISPH) method (Aly, A. M., & Ahmed, S. E. 2020), group transformation and Lie symmetry methods (Mabrouk, S. M., & Rashed, A. S. 2017; Rashed, A. S. 2019; Saleh, R. et al., 2017; Rashed, A. S., & Kassem, M. M. 2008; Mabrouk, S., & Kassem, M. 2014; Mabrouk, S. et al., 2013; Kassem, M. M., & Rashed, A. S. 2009; Kassem, M. M., & Rashed, A. S. 2019; & Mabrouk, S. M., & Rashed, A. S. 2019).

The main purpose of this work is to research the effect of a magnetic source on ferro-nanofluid incorporating iron oxide (Fe<sub>3</sub>O<sub>4</sub>) nanoparticles with water as a base fluid. To reduce the complexity of the governing equations into a simpler type of ordinary differential equations (ODEs), a precise transformation technique was developed. The numerical calculations have been carried out for three significant parameters including nanoparticles volume fraction, Ø, magnetic field strength of the magnetic source,  $\gamma$  and temperature

difference respect to ambient temperature,  $\gamma_T = \frac{\Delta T}{T_{\infty}}$ 

### MATHEMATICAL FORMULATION

Let the nanofluid flow to be, steady, laminar, subjected to constant pressure in two dimensions. The governing equations describe the flow adjacent to a vertical plate in the presence of an originally placed magnetic source, as shown in Fig. 1. This case is mathematically modeled including the magnetization effect and neglecting both of induced Lorentz forces and diffusion in x-direction. This can be implemented in the form:

(2.2)

$$\frac{\partial u}{\partial x} + \frac{\partial v^*}{\partial y} = 0 {(2.1)}$$

$$u\frac{\partial u}{\partial x} + v^* \frac{\partial u}{\partial y} = v_{nf} \left[ \frac{\partial^2 u}{\partial y^2} \right] + \frac{\mu_0 M}{\rho_{nf}} \frac{\partial H}{\partial x}$$
 (2.2)

$$\frac{\partial u}{\partial x} + \frac{\partial v^*}{\partial y} = 0$$

$$u \frac{\partial u}{\partial x} + v^* \frac{\partial u}{\partial y} = v_{nf} \left[ \frac{\partial^2 u}{\partial y^2} \right] + \frac{\mu_0 M}{\rho_{nf}} \frac{\partial H}{\partial x}$$

$$u \frac{\partial T}{\partial x} + v^* \frac{\partial T}{\partial y} = \alpha_{nf} \left[ \frac{\partial^2 T}{\partial y^2} \right]$$
(2.2)
$$u \frac{\partial T}{\partial x} + v^* \frac{\partial T}{\partial y} = \alpha_{nf} \left[ \frac{\partial^2 T}{\partial y^2} \right]$$
(2.3)

Where adjacent plate temperature is  $T_w$  and external boundary layer is  $T_\infty$ ,  $\nu$  kinematic viscosity, k denotes permeability,  $\alpha$  is the thermal diffusivity and T the distribution of temperature within the layer and the subscript, nf, refers to nanofluid properties.

#### The plate undergoes the following conditions:

$$u(x,0) = u_w(x), u(x,\infty) = 0, v^*(x,0) = v_w(x), T(x,0) = T_w, T(x,\infty) = T_\infty$$
(2.4)

The source's magnetic potential is defined here by:

$$\epsilon(x,y) = -\frac{\gamma}{2\pi} \left( \tan^{-1} \left( \frac{y}{x} \right) \right) \tag{2.5}$$

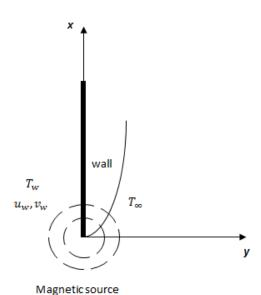


Fig. 1 Physical model of the problem

Now, components of the magnetic field in the x and y directions are given by:

$$H^{x} = -\frac{\partial \epsilon}{\partial x} = -\frac{\gamma}{2\pi} \left( \frac{y}{(\Box)^{2} + (y)^{2}} \right)$$
(2.6)  
$$H^{y} = -\frac{\partial \epsilon}{\partial y} = \frac{\gamma}{2\pi} \left( \frac{x}{(x)^{2} + (y)^{2}} \right)$$
(2.7)

$$H^{y} = -\frac{\partial \epsilon}{\partial y} = \frac{y}{2\pi} \left( \frac{x}{(x)^{2} + (y)^{2}} \right) \tag{2.7}$$

#### And the magnetic flux total is determined by:

$$\overline{H} = \sqrt{(H^x)^2 + (H^y)^2} = \frac{\gamma}{2\pi} \left(\frac{1}{\sqrt{x^2 + y^2}}\right)$$
 (2.8)

The magnetization, M, and the components of the induced magnetic field,  $B^x$  and  $B^y$ , are given by:

$$M = kH(T_c - T), B^x = \mu_0 H^x \ a \Box d \ B^y = \mu_0 H^y \ (2.9)$$

Normalization process can be executed to the boundary conditions in (2.4) by:

$$U(x,y) = \frac{u(x,y)}{u_w(x)}, V(x,y) = \frac{v^*(x,y)}{v_w(x)}, \theta(x,y) = \frac{T(x,y) - T_{\infty}}{T_w - T_{\infty}} = \frac{T(x,y) - T_{\infty}}{\Delta T}$$
(2.10)

Equations (2.1)-(2.3) become: 
$$u_{w}\frac{\partial U}{\partial x}+U\frac{du_{w}}{dx}+v_{w}\frac{\partial V}{\partial y}=0 \ (2.11)$$
 
$$Uu_{w}\left(U\frac{du_{w}}{dx}+u_{w}\frac{\partial U}{\partial x}\right)+Vv_{w}u_{w}\frac{\partial U}{\partial y}-v_{nf}\left(u_{w}\frac{\partial^{2} U}{\partial y^{2}}\right)-\frac{\mu_{0kH(T_{c}-T)}}{\rho_{nf}}\frac{\partial H}{\partial x}=0$$
 
$$Uu_{w}\Delta T\frac{\partial \theta}{\partial x}+Vv_{w}\Delta T\frac{\partial \theta}{\partial y}-\alpha_{nf}\Delta T\frac{\partial^{2} \theta}{\partial y^{2}}=0 \quad (2.13)$$

#### **Boundary conditions become:**

$$U(x,0) = 1, V(x,0) = 1, \theta(x,0) = 1, U(x,\infty) = 0, \theta(x,\infty) = 0$$
 (2.14)

#### INVARIANT GROUP TRANSFORMATION OF THE SYSTEM

A group structure of one parameter ( $\alpha$ ) is added to reduce the PDE system to an ODE system with  $\eta$  as the only variable of similarity.

#### Formulation of the problem

#### Consider the group structure to be in the form:

$$G: \bar{S} = K^{s}(\alpha)S + Q^{s}(\alpha) \tag{3.1}$$

Using S stands for the system variables,  $K^s$  stands for the differential coefficients function and  $Q^s$  real values. Partial derivatives become:

$$\bar{S}_{\bar{l}} = \left(\frac{\kappa^{S}}{\kappa^{l}}\right) S_{i} 
\bar{S}_{\bar{l}\bar{l}} = \left(\frac{\kappa^{S}}{\kappa^{l}\kappa^{j}}\right) S_{ij}$$
 $i = x, y \text{ and } j = x, y$ 

$$(3.2)$$

#### The problem analysis

Equation (2.10) becomes:  

$$\bar{u}_{w} \frac{\partial \bar{U}}{\partial \bar{x}} + \bar{U} \frac{d\bar{u}_{w}}{d\bar{x}} + \bar{v}_{w} \frac{\partial \bar{V}}{\partial \bar{y}} = H_{1}(\alpha) \left[ u_{w} \frac{\partial U}{\partial x} + U \frac{du_{w}}{dx} + v_{w} \frac{\partial V}{\partial y} \right]$$
(3.3)

 $H_1(\alpha)$  Stands for an equivalence parameter and slashes stands for the transformed variables. Using (3.1) and (3.2) into

$$\left(K^{U}\frac{K^{u_{w}}}{K^{x}}\right)u_{w}\frac{\partial U}{\partial x} + \left(K^{U}\frac{K^{u_{w}}}{K^{x}}\right)U\frac{du_{w}}{dx} + \left(K^{V}\frac{K^{v_{w}}}{K^{y}}\right)v_{w}\frac{\partial V}{\partial y} = H_{1}(\alpha)\left[u_{w}\frac{\partial U}{\partial x} + U\frac{du_{w}}{dx} + v_{w}\frac{\partial V}{\partial y}\right]$$
(3.4)

#### Similarly, equation (2.11) becomes:

$$\overline{U}\overline{u}_{w}\left(\overline{U}\frac{d\overline{u}_{w}}{dx} + \overline{u}_{w}\frac{\partial\overline{U}}{\partial\overline{x}}\right) + \overline{V}\overline{v}_{w}\overline{u}_{w}\frac{\partial\overline{U}}{\partial\overline{y}} - v_{nf}\left(\overline{u}_{w}\frac{\partial^{2}\overline{U}}{\partial\overline{y}^{2}}\right) - \frac{\mu_{0kH(T_{C}-T)}}{\rho_{nf}}\frac{\partial H}{\partial x} = H_{2}(a)\left[Uu_{w}\left(U\frac{du_{w}}{dx} + u_{w}\frac{\partial U}{\partial x}\right) + Vv_{w}u_{w}\frac{\partial U}{\partial y} - v_{nf}\left(u_{w}\frac{\partial^{2}U}{\partial y^{2}}\right) - \frac{\mu_{0kH(T_{C}-T)}}{\rho_{nf}}\frac{\partial H}{\partial x}\right]$$
(3.5)

#### Using (3.1) and (3.2) into (3.5) leads to:

$$K^{U}K^{u_{w}}Uu_{w}\left(K^{U}\frac{K^{u_{w}}}{K^{x}}U\frac{du_{w}}{dx} + K^{U}\frac{K^{u_{w}}}{K^{x}}u_{w}\frac{\partial U}{\partial x}\right) + K^{U}K^{V}\frac{K^{u_{w}}}{K^{y}}Vv_{w}u_{w}\frac{\partial U}{\partial y} - v_{nf}\left(K^{U}\frac{K^{u_{w}}}{(K^{y})^{2}}u_{w}\frac{\partial^{2}U}{\partial y^{2}}\right) - \frac{\mu_{0kH(T_{c}-T)}}{\rho_{nf}}\frac{\partial H}{\partial x} = H_{2}(\alpha)\left[Uu_{w}\left(U\frac{du_{w}}{dx} + u_{w}\frac{\partial U}{\partial x}\right) + Vv_{w}u_{w}\frac{\partial U}{\partial y} - v_{nf}\left(u_{w}\frac{\partial^{2}U}{\partial y^{2}}\right) - \frac{\mu_{0kH(T_{c}-T)}}{\rho_{nf}}\frac{\partial H}{\partial x}\right]$$

$$(3.6)$$

#### Similarly, equation (2.12) becomes

Similarly, equation (2.12) becomes:
$$\overline{U}\overline{u}_{w}\Delta T \frac{\partial\overline{\theta}}{\partial\overline{x}} + \overline{V}\overline{v}_{w}\Delta T \frac{\partial\overline{\theta}}{\partial\overline{y}} - \alpha_{nf}\Delta T \frac{\partial^{2}\overline{\theta}}{\partial\overline{y}^{2}} = H_{3}(\alpha)[Uu_{w}\Delta T \frac{\partial\theta}{\partial x} + Vv_{w}\Delta T \frac{\partial\theta}{\partial y} - \alpha_{nf}\Delta T \frac{\partial^{2}\theta}{\partial y^{2}}] \quad (3.7)$$

$$K^{U}\frac{K^{uw}K^{\theta}}{K^{x}}Uu_{w}\Delta T\frac{\partial\theta}{\partial x} + K^{V}\frac{K^{vw}K^{\theta}}{K^{y}}Vv_{w}\Delta T\frac{\partial\theta}{\partial y} - \frac{K^{\theta}}{\left(K^{y^{2}}\right)}\alpha_{nf}\Delta T\frac{\partial^{2}\theta}{\partial y^{2}} = H_{3}(a)\left[Uu_{w}\Delta T\frac{\partial\theta}{\partial x} + Vv_{w}\Delta T\frac{\partial\theta}{\partial y} - \alpha_{nf}\Delta T\frac{\partial^{2}\theta}{\partial y^{2}}\right]$$
(3.8)

#### Invariance condition results in:

$$K^{y} = K^{v} = 1, K^{x} = K^{U}K^{u_{w}}, K^{y} = K^{V}K^{v_{w}}$$

$$Q^{U} = Q^{u_{w}} = Q^{V} = Q^{v_{w}} = Q^{\theta} = 0 \quad (3.10)$$

#### Finally, group G become:

Finally, group G become:
$$G_{1} \begin{cases} \bar{x} = x + Q^{x} \\ \bar{y} = y + Q^{y} \end{cases}$$

$$G_{2} \begin{cases} \bar{U} = \frac{K^{x}}{K^{u_{w}}} U \\ \bar{u}_{w} = K^{u_{w}} u_{w} \\ \bar{V} = \frac{K^{y}}{K^{v_{w}}} V \\ \bar{v}_{w} = K^{v_{w}} v_{w} \end{cases}$$

$$\bar{\theta} = K^{\theta} \theta$$

$$(3.11)$$

#### The complete transform of the system:

Using Morgan's theorem (Sun, X. H. et al., 2019) which states that:

$$\sum_{i=1}^{6} (\gamma_i S_i + \delta_i) \frac{\partial q_i}{\partial S_i} = 0$$
 (3.12)

The system reduces from independent variables to one similarity variable, where dependent variables  $U, u_w, V, v_w, \theta$  become invariant new similarity variables.  $S_i$  original system variables  $(x, y, U, u_w, V, v_\square, \theta)$ ,  $q_i$  group transformed variables and the  $\gamma_i$  and  $\delta_i$  are defined as:

$$\begin{cases} \gamma_i = \frac{\partial K^{S_i}(\alpha)}{\partial \alpha} \\ \delta_i = \frac{\partial Q^{S_i}(\alpha)}{\partial \alpha} \end{cases} (3.13)$$

#### Transformation of the independent variables (x, y):

A single similarity variable has been obtained by applying equation (3.12) to independent variables x, y. Following the same steps in (Mabrouk, S. M., & Rashed, A. S. 2017; Saleh, R. et al., 2017; Rashed, A. S., & Kassem, M. M. 2008; Mabrouk, S., & Kassem, M. 2014; Mabrouk, S. et al., 2013; & Kassem, M. M., & Rashed, A. S. 2009), the variables are given by:

$$\eta(x,y) = \Gamma(x)y (3.14)$$

While the dependent variables become:

$$\begin{cases} U = \omega(\hat{x})F(\eta) \\ u_w = u_w(x) \\ V = V(\eta) \\ v_w = v_w(x) \\ \theta = \theta(\eta) \end{cases}$$
 (3.15)

Where  $\Gamma(x)$ ,  $\omega(x)$ ,  $u_w(x)$  and  $v_w(x)$  arbitrary functions to be evaluated during the reduction process.

Now, the system (2.11)-(2.13) becomes:

$$V' + \left[\frac{u_w \omega \Gamma(x)}{v_w \Gamma^2(x)}\right] \eta F' + \left[\frac{u_w \omega}{v_w \Gamma(x)}\right] F + \left[\frac{\omega \frac{du_w}{dx}}{v_w \Gamma(x)}\right] F = 0$$
(3.16)

$$\left[\frac{u_{w}\omega\Gamma(x)}{\Gamma(x)}\right]\eta F F' + \left[\frac{u_{w}\omega\cdot\Gamma^{2}(x)}{(\Gamma(x))^{2}}\right]F^{2} + \left[\frac{\omega\frac{du_{w}}{dx}\Gamma^{2}(x)}{(\Gamma(x))^{2}}\right]F^{2} + \left[\frac{v_{w}\Gamma^{3}(x)}{(\Gamma(x))^{2}}\right]V F' = \left[\frac{\Gamma^{4}(x)}{(\Gamma(x))^{2}}\right]v_{nf}F'' - \left[\frac{\Gamma^{5}(x)}{(\Gamma(x))^{2}\omega u_{w}}\right]\frac{\mu_{0}k}{\rho_{nf}}(\Delta T_{c} - \Delta T \Box)\frac{\gamma^{2}}{4\pi^{2}(1+\eta^{2})^{2}}$$
(3.17)

$$\left[\frac{u_w\omega\Gamma(x)}{\Gamma^3(x)}\right]\eta\theta'F + \left[\frac{v_w\Gamma(x)}{\Gamma^2(x)}\right]V\theta' = \alpha_{nf}\theta'' \tag{3.18}$$

Where  $\Delta T = T_w - T_\infty$ ,  $\Delta T_c = T_c - T_\infty$ , we indicate derivative with respect to  $\eta$  by dashes. To simplify equations (3.16)-(3.18) we can use the following simplifications:

$$\begin{cases}
A_1 = \frac{u_w \omega \Gamma'(x)}{v_w \Gamma^2(x)} \\
A_2 = \frac{u_{\square} \omega}{v_w \Gamma(x)} \\
A_3 = \frac{\omega \frac{du_w}{dx}}{v_w \Gamma(x)}
\end{cases}$$
(3.19)

$$\begin{cases}
A_4 = \frac{u_W \omega \Gamma(x)}{\Gamma(x)} \\
A_5 = \frac{u_W \omega \Gamma^2(x)}{(\Gamma(x))^2} \\
A_6 = \frac{\omega \frac{du_W \Gamma^2(x)}{dx}}{(\Gamma(x))^2} \\
A_7 = \frac{v_W \Gamma^3(x)}{(\Gamma(x))^2} \\
A_8 = \frac{\Gamma^4(x)}{(\Gamma(x))^2} \\
A_9 = \frac{\Gamma^5(x)}{(\Gamma(x))^2 \omega u_W}
\end{cases} (3.20)$$

$$\begin{cases}
A_{10} = \frac{u_w \omega \Gamma(x)}{\Gamma^3(x)} \\
A_{11} = \frac{v_w \Gamma(x)}{\Gamma^2(x)}
\end{cases}$$
(3.21)

In order to ensure that equations (3.16)-(3.18) are ODE, the A's values must be either functions of  $\eta$  or constants.

We Can Get The Following Results From Analysis:  

$$\Gamma(x) = \frac{1}{x}, \eta(x, y) = \frac{y}{x}, u_w(x) = 1, \omega(x) = \frac{1}{x}, v_w = \frac{1}{x}$$
(3.22)

So

$$\begin{cases} A_1 = -1 \\ A_2 = -1 \\ A_3 = 0 \\ A_4 = -1 \\ A_5 = -1 \\ A_6 = 0 \\ A_7 = 1 \\ A_8 = 1 \\ A_9 = 1 \\ A_{10} = -1 \\ A_{11} = 1 \end{cases}$$
 (3.23)

#### The final form of ODE system becomes:

$$V' - \eta F' - F = 0 \quad (3.24)$$

$$-\eta F F' - F^2 + V F' = v_{nf} F'' - \frac{\mu_0 k}{\rho} (\Delta T_c - \Delta T \theta) \frac{\gamma^2}{4\pi^2 (1 + \eta^2)^2}$$

$$-\eta \theta' F + V \theta' = \alpha_{nf} \theta'' \qquad (3.26)$$
subjected to the boundary conditions described by (2.14).

where the nanofluid parameters are calculated by the following relations relative to the properties of base fluid, nanoparticles properties and volumetric fraction of nanoparticles addition.

$$(\rho C_p)_{nf} = (\rho C_p)_f (1 - \phi) + (\rho C_p)_s \phi$$

$$k_{nf} = \left(\frac{k_s + 2k_f - 2\phi(k_f - k_s)}{k_s + 2k_f + \phi(k_f - k_s)}\right) k_f$$

$$(3.28)$$

$$\mu_{nf} = \frac{\mu_f}{(1 - \phi)^{2.5}}$$

$$\sigma_{nf} = \left(1 + \frac{3\left(\frac{\sigma_s}{\sigma_f} - 1\right)\phi}{\left(\frac{\sigma_s}{\sigma_e} + 2\right) - \left(\frac{\sigma_s}{\sigma_e} - 1\right)\phi}\right) \sigma_f$$

$$(3.30)$$

#### RESULTS AND DISCUSSION

The equations, (3.24)-(3.26), subjected to boundary conditions, (2.14) have been solved numerically using Runge-Kutta method in order to study the effects of the three parameters under consideration.

#### Effect of nanoparticles volumetric fraction, $\emptyset$

The findings indicate that growing volume corresponds to a strong decrease in all ferrofluid velocity elements, as nanoparticles form barriers in the flow of fluid. A significant drop in shear stress and temperature distribution is also observed. At the other hand, the heat flux within the boundary layer decreases. These findings are shown and demonstrated in Figs. 2-5.

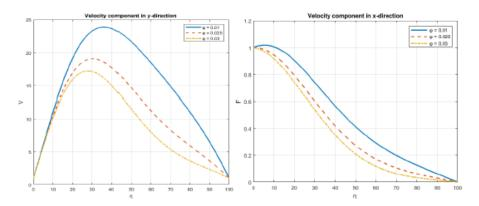


Fig. 2 Effect of volumetric fraction,  $\phi$  , on velocity components in both directions.

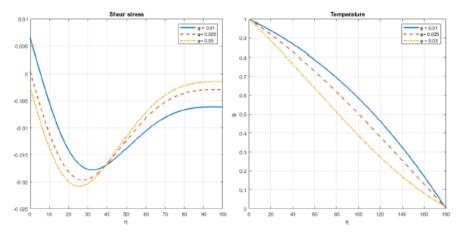


Fig.3 Effect of φ on Shear stress

Fig.4 Effect of φ on temperature

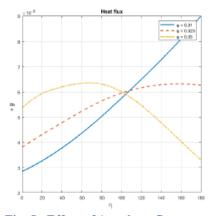


Fig. 5. Effect of  $\phi$  on heat flux

#### Effect of magnetic field strength of the source $\gamma$

The difference of the magnetic source power has a noticeable effect on the temperature and heat flow inside the layer. This has a minor impact on all nanofluid velocity components and shear stress. All are raised due to a rise in magnetic source power as seen in Figs. 7-11.

## Effect of temperature difference ratio with respect to ambient temperature $\gamma_{T}$

Moreover, the results show that increasing temperature difference ratio with respect to ambient temperature,  $\gamma_T$ , leads to a corresponding increase in flow velocity, shear stress and temperature distribution. On the contrarily, the heat flux is decreased as illustrated as illustrated in Figs. 12-16.

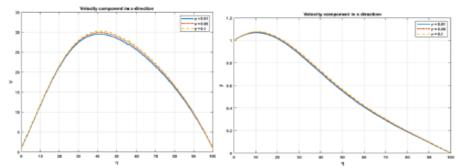


Fig. 7. Effect of magnetic field strength, γ, on velocity components in both directions

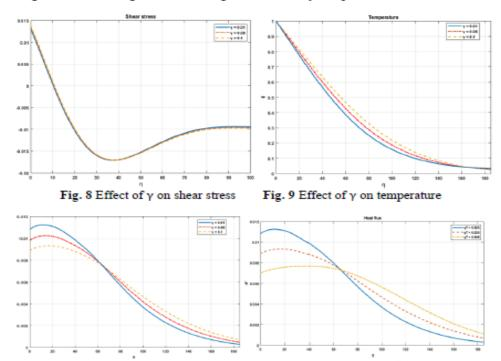


Fig. 10 Effect of γ on heat flux

Fig. 11 Effect of  $\gamma_T$  on heat flux

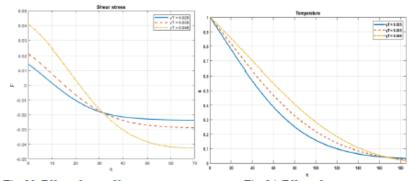


Fig. 13. Effect of  $\gamma_T$  on Shear stress

Fig. 14. Effect of  $\gamma_T$  on temperature

#### **CONCLUSIONS**

The effect of a variable strength magnetic source on the ferro nanofluid flow adjacent to a vertical plate has been studied. The nanofluid consists of water, a base fluid that contains magnetite iron oxide (Fe<sub>3</sub>o<sub>4</sub>) nanoparticles. This work combines the effect of three parameters of the fluid  $\emptyset$ , $\gamma$ , and  $\gamma_T$ . The results showed

that both velocity components decrease inside the boundary layer when  $\phi$  and  $\gamma_T$  increase and slightly increase when  $\gamma$  values increase. The shear stress and temperature distribution of the fluid inside the layer decrease when  $\phi$  increases while both increase when the other parameters increase. On the other hand, the heat flux increases only when  $\phi$  values increase.

#### Nomenclature Latin characters vertical distance $\boldsymbol{x}$ horizontal distance from the plate y velocity component in x-direction и velocity component in y-direction ν permeability coefficient kTtemperature of the fluid $T_c$ Curie temperature $T_{\infty}$ temperature outside the boundary layer the magnetic field strength components of the magnetic field intensity $H_x, H_y$ magnetic induction components $B_x$ , $B_y$ Prandtl number K, Qgroup coefficient function group parameter Greek characters kinematic viscosity of the fluid ν magnetic permittivity of vacuum $\mu_0$ magnetic field strength of the source γ temperature difference ratio with respect to ambient temperature $\gamma_T = \frac{\Delta T}{T_{co}}$ $\gamma_T$ Ø volume fraction fluid conductivity σ fluid density ρ α thermal diffusivity $\frac{v}{Rr}$

#### REFERENCES

- 1. Aly, A. M., & Ahmed, S. E. (2020). ISPH simulations for a variable magneto-convective flow of a ferrofluid in a closed space includes open circular pipes. *International Communications in Heat and Mass Transfer*, 110, 104412.
- Aminfar, H., Mohammadpourfard, M., & Mohseni, F. (2012). Two-phase mixture model simulation of the hydro-thermal behavior of an electrical conductive ferrofluid in the presence of magnetic fields. *Journal of Magnetism and Magnetic Materials*, 324(5), 830-842.
- Ghasemian, M., Ashrafi, Z. N., Goharkhah, M., & Ashjaee, M. (2015). Heat transfer characteristics of Fe3O4 ferrofluid flowing in a mini channel under constant and alternating magnetic fields. *Journal of Magnetism and Magnetic Materials*, 381, 158-167.
- Goshayeshi, H. R., Safaei, M. R., Goodarzi, M., & Dahari, M. (2016). Particle size and type effects on heat transfer enhancement of Ferro-nanofluids in a

- pulsating heat pipe. *Powder Technology*, 301, 1218-1226.
- Kassem, M. M., & Rashed, A. S. (2009). "Group similarity transformation of a time dependent chemical convective process", Proc. World Acad. Sci. Eng. Technol. Proceedings of World Academy of Science, *Engineering and Technology 40* (2009), 44-51.
- Kassem, M. M., & Rashed, A. S. (2019). N-solitons and cuspon waves solutions of (2+ 1)-dimensional Broer–Kaup–Kupershmidt equations via hidden symmetries of Lie optimal system. *Chinese journal of physics*, 57, 90-104.
- Mabrouk, S. M., & Rashed, A. S. (2017). Analysis of (3+ 1)-dimensional Boiti-Leon-Manna-Pempinelli equation via Lax pair investigation and group transformation method. *Computers & Mathematics with Applications*, 74(10), 2546-2556.
- 8. Mabrouk, S. M., & Rashed, A. S. (2019). N-Solitons, kink and periodic wave solutions for (3+1)-dimensional Hirota bilinear equation using three

- distinct techniques. Chinese Journal of Physics, 60, 48-60.
- 9. Mabrouk, S., & Kassem, M. (2014). Group similarity solutions of (2+ 1) Boiti-Leon-Manna-Pempinelli Lax pair. *Ain Shams Engineering Journal*, 5(1), 227-235.
- Mabrouk, S., Kassem, M., & Abd-el-Malek, M. (2013). Group similarity solutions of the lax pair for a generalized Hirota–Satsuma equation. *Applied Mathematics and Computation*, 219(14), 7882-7890.
- 11. Majeed, A., Zeeshan, A., & Ellahi, R. (2016). Unsteady ferromagnetic liquid flow and heat transfer analysis over a stretching sheet with the effect of dipole and prescribed heat flux. *Journal of Molecular Liquids*, 223, 528-533.
- Monroe, J. G., Kumari, S., Fairley, J. D., Walters, K. B., Berg, M. J., & Thompson, S. M. (2019). On the energy harvesting and heat transfer ability of a ferro-nanofluid oscillating heat pipe. *International Journal of Heat and Mass Transfer*, 132, 162-171.
- 13. Morgan, A. J. A. (1952). The reduction by one of the number of independent variables in some systems of partial differential equations. *The Quarterly Journal of Mathematics*, *3*(1), 250-259.
- 14. Nessab, W., Kahalerras, H., Fersadou, B., & Hammoudi, D. (2019). Numerical investigation of ferrofluid jet flow and convective heat transfer under the influence of magnetic sources. *Applied Thermal Engineering*, 150, 271-284.
- Pal, S., Datta, A., Sen, S., Mukhopdhyay, A., Bandopadhyay, K., & Ganguly, R. (2011). Characterization of a ferrofluid-based thermomagnetic pump for microfluidic applications. *Journal of Magnetism and Magnetic Materials*, 323(21), 2701-2709.

- 16. Rashed, A. S. (2019). Analysis of (3+ 1)-dimensional unsteady gas flow using optimal system of Lie symmetries. *Mathematics and Computers in Simulation*, *156*, 327-346.
- 17. Rashed, A. S., & Kassem, M. M. (2008). Group analysis for natural convection from a vertical plate. *Journal of computational and applied mathematics*, 222(2), 392-403.
- 18. Saleh, R., Kassem, M., & Mabrouk, S. (2017). Exact solutions of Calgero–Bogoyavlenskii–Schiff equation using the singular manifold method after Lie reductions. *Mathematical Methods in the Applied Sciences*, 40(16), 5851-5862.
- 19. Sharifi, A., Motlagh, S. Y., & Badfar, H. (2019). Ferro hydro dynamic analysis of heat transfer and biomagnetic fluid flow in channel under the effect of two inclined permanent magnets. *Journal of Magnetism and Magnetic Materials*, 472, 115-122.
- Sheikholeslami, M., & Ganji, D. D. (2014). Ferrohydrodynamic and magnetohydrodynamic effects on ferrofluid flow and convective heat transfer. *Energy*, 75, 400-410.
- Sheikholeslami, M., Ganji, D. D., & Rashidi, M. M. (2015). Ferrofluid flow and heat transfer in a semi annulus enclosure in the presence of magnetic source considering thermal radiation. *Journal of the Taiwan Institute of Chemical Engineers*, 47, 6-17.
- Sheikholeslami, M., Vajravelu, K., & Rashidi, M. M. (2016). Forced convection heat transfer in a semi annulus under the influence of a variable magnetic field. *International journal of heat and* mass transfer, 92, 339-348.
- Sun, X. H., Massoudi, M., Aubry, N., Chen, Z. H., & Wu, W. T. (2019). Natural convection and anisotropic heat transfer in a ferro-nanofluid under magnetic field. *International Journal of Heat and Mass Transfer*, 133, 581-595.