## **EAS Journal of Nursing and Midwifery**

Abbreviated Key Title: EAS J Nurs Midwifery ISSN: 2663-0966 (Print) & ISSN: 2663-6735 (Online) Published By East African Scholars Publisher, Kenya



Volume-4 | Issue-4 | July-Aug -2022 |

DOI: 10.36349/easjnm.2022.v04i04.004

## Original Research Article

# **Knowledge Regarding the Prevention of Cervical Cancer of Adolescent Girls at Rajshahi Division**

Shamima Aktar. M.Sc.<sup>1\*</sup>, Kulsum Akter. M.Sc.<sup>2</sup>, Kochi Akther. M.Sc.<sup>3</sup>, Shahanara Begum. M.Sc.<sup>4</sup>, Rina Akhtar. MPH<sup>5</sup>, Tanzina Islam. M.Sc.<sup>6</sup>, Hasibul Hasan. M.Sc.<sup>7</sup>

#### **Article History**

Received: 12.06.2022 Accepted: 17.07.2022 Published: 21.07.2022

Journal homepage: https://www.easpublisher.com



Abstract: Introduction: The second most frequent Cancer in women in the world, cervical Cancer, is a major public health issue. Consequently, more than 270,000 women die each year from cervical Cancer, with more than 85% of these deaths occurring in countries with a low or middle income. Objective: The descriptive crosssectional type of descriptive study was carried out on knowledge regarding on Prevention of cervical Cancer among adolescent girls. **Research Methods:** This type of research is a cross-sectional descriptive study performed to assess the knowledge regarding the Prevention of cervical Cancer among adolescent girls in the Joypurhat govt. Girl's high school in Joypurhat Sadar. The study was carried out From January 2018 to December 2019. Results: A total Number of (N=100) students were selected for the study the age of whom was, the age of the respondents ranged from 14-17 years of age. The majority of respondents are 15 years 61%, 14 years 24%, 16 years 13%, and 17 years only 2%. Among the total number of respondents, 94 (94%) indicated that they were Muslim, 4(4%) were Hindu, and only 2(2%) were Christian. There was no any Buddhist found in my study. The majority of the respondent's father's occupations from the sample, 51% are business, 40% are Govt. employee, 5% are farmer, 1% is retired, and 3% are dead. The majority of the respondent's mother's Education from the sample is 30% completed primary level, 26% completed Secondary School Certificate (S.S.C),17% are preparatory, and 8% are B. Sc,14% are capable of reading and writing, and only 4% are illiterates found the study. Among the total number of respondents, Mother Occupations, 95% were Housewife, 4% were Govt. employees, and 1% was other workers. All of the students are heard of the term cervical Cancer. This indicates that many of the respondents know about Cervical Cancer. They had knowledge regarding on prevention of Cervical Cancer. Conclusion: A study found that adolescent girls may be more aware of the preventive features of cervical Cancer if they are educated about the disease frequently.

**Keywords:** Cervical Cancer, Perception, Preparedness, Preventive Measures, Young Girl

Copyright © 2022 The Author(s): This is an open-access article distributed under the terms of the Creative Commons Attribution 4.0 International License (CC BY-NC 4.0) which permits unrestricted use, distribution, and reproduction in any medium for non-commercial use provided the original author and source are credited.

## Introduction

Cancer forms in the cervix's tissues (the organ is connecting the uterus and vagina). It is usually slow-growing cancer that may not have symptoms but can be found with regular Pap tests (a procedure in which cells are scraped from the cervix and looked at under a microscope). Cervical Cancer is almost always caused by human papillomavirus (HPV) infection [1]. Cervical cancer is defined as abnormal cell proliferation in the cervix (or) abnormal cell growth in the cervix [2].

Women's health issues have become a focus for science and politics. Women's work roles, possible exposure to workplace hazards, social class, social roles, social stress, access to health care, and health behaviors are the factors that act together to help determine women's health and wellbeing. Cervical Cancer is the second most common cancer worldwide; it is a leading cause of death in women's world. The predominant risk factor is persistent infection with human papillomavirus (HPV), which is now well established. Despite being the

<sup>&</sup>lt;sup>1</sup>Lecturer, Mazibar Rahman Foundation Nursing College, Joypurhat Sadar, Bangladesh

<sup>&</sup>lt;sup>2</sup>Senior Staff Nurse, Upazila Health Complex, Fenchugonj, Sylhet, Bangladesh

<sup>&</sup>lt;sup>3</sup>Lecturer, Surma Nursing College, Akhalia, Sylhet, Bangladesh

<sup>&</sup>lt;sup>4,5</sup>Nursing Instructor, Nursing Institute, Joypurhat, Joypurhat Sadar, Bangladesh

<sup>&</sup>lt;sup>6</sup>Lecturer, Nursing Institute, Naogaon, Bangladesh

<sup>&</sup>lt;sup>7</sup>Lecturer, Banalata Nursing & Midwifery Institute, Rajshahi, Bangladesh

commonest Cancer and the fact that it is a type of Cancer. This can be detected early by sensitive screening methods [3].

According to "NATIONAL CANCER CONTROL PROGRAMME," the current status and strategies reveal that Cancer has been one of India's tenth leading causes of death. It is estimated that there are nearly 2-2.5 million cancer cases. Over 7 lakes are new cases, and 3 lake deaths occur annually due to Cancer. National cancer registration program indicates that the leading sites of Cancer are cervix, breast and oral cavity among women [4]. The "AMERICAN CANCER SOCIETY estimated that 10,370 new cases of invasive cervical Cancer would be diagnosed in the U.S. in 2005. During the same year, 3,170 patients were expected to die of Cervical Cancer among the age group of 20-39 years [5]. Cervical cancer is the third most common form of gynecologic Cancer. The advanced disease often has postcoital bleeding, pelvic or sciatic pain, and a thin watery discharge. Guidelines recommend that screening begins when a woman becomes sexually active or by age 18 years. Cervical cytology aims to detect pre-cancerous lesions and treat them before they become malignant. The National Health Service (N.H.S.) A cervical screening program was launched in India in 1990. Its aim was "to cut mortality from cervical cancer by 20 percent or more by 2000". A target was achieved in 1996 [6].

About one-fifth (22.23%) of the world population is adolescents. Despite this, their reproductive health needs are poorly understood and ill-served. Adolescents often have poor information about reproductive health problems. Overall, adolescents worldwide and in developing countries are at greater risk of adverse consequences of inadequate reproductive health, such as "Cervical cancer."

Disease found early is more easily treatable, and primary detection through preventive health care practices is quite ideal; understanding the risk factors and disease provides an excellent opportunity for the health care provider through Education and screening to influence the quality of life and mortality due to cancer in women. National women's health initiatives have promoted a critical look at the national cancer research effort as it relates to women. WOMEN'S HEALTH HAS BECOME A TOPIC OF NATIONAL IMPORTANCE. Women live longer than men, but studies show excessive morbidity for women.

#### **OBJECTIVES**

#### **General Objectives**

The study will be carried out to assess the knowledge on preventing cervical Cancer among adolescent girls.

#### **Specific Objectives**

- To find out the socio-demographic characteristic of the respondent.
- To assess knowledge on cervical Cancer.
- To assess knowledge on the responsible organism of cervical Cancer.
- To assess knowledge on preventive measures for cervical Cancer.
- To assess knowledge on the most vulnerable group of cervical Cancer.
- To assess knowledge on care and complication of the cervical cancer patient.

#### REVIEW OF LITERATURE

Million for women who consider future pregnancy [7]. Antedate the development of invasive cancer by several years. The Pap test is a central part of a strategy designed to prevent invasive cancer development. Pap-smear screening is designed to detect precursor lesions in the cervical epithelium, which may cause disease at an early stage. In contrast to other screening strategies, such as mammography, which improves survival by detecting malignant on a global scale, however Cancer of the cervix is a major cause of death, especially in Third World countries, where such screening is often not routinely performed.

Because cervical Cancer is a potentially preventable disease, it is important to be aware of the risk factors, screening techniques, and available diagnostic options, with special attention to the management of the pre-invasive disease. This review concentrates on the pathogenesis and management of squamous cell carcinoma of the cervix, which accounts for most cervical cancer cases in the United States.

Cervical Cancer is a worldwide public health problem [8]. It is the most common gynecological Cancer following breast cancer in almost always developing countries [9]. In 2005 in the United States, 10,370 new cases were estimated, and 3,710 deaths occurred [10]. 42% of cervical cancer patients are younger than 45 years old, and about 30% of cervical Cancer are diagnosed in women in their reproductive age [11], which they consider their fertility and sexual problems.

#### **Prevention of Cervical Cancer**

Cervical Cancer is one of the very few preventable cancers known in the health field. Two main strategies can be used for prevention:

#### **Primary Prevention**

This involves preventing exposure to and transmission of HPV infection by means of safer sex practices. Strategies that promote behavior change, such as abstinence from sexual intercourse, mutual monogamy, and the use of barrier methods (male or female condoms), are included in primary prevention.

However, there is little evidence that infection with the HPV types that cause cancer of the cervix can be avoided by condom use [12].

Furthermore, because HPV infection is asymptomatic in most infected individuals and sexual behavior is not easy to control, stemming the transmission of HPV is a major public health challenge. In this regard, primary prevention is not an effective prevention strategy at a population level. It is an individual-based approach and thus would result in only a minor reduction in the incidence of cancer of the cervix. However, such an approach can be integrated into existing behavior-change STI/HIV prevention programs but must be complementary to populationbased approaches (such as screening - see below). Because of the limited effectiveness of behavior change strategies, researchers are increasingly looking into the possibility of vaccines that could be used to prevent HPV infection. Most recently, researchers have shown success with HPV vaccine research [7].

They found that administering an HPV vaccine to HPV-negative women reduced the incidence of HPV infection and cervical dysplasia. Demonstrated the potential of HPV vaccines in reducing the incidence of cancer of the cervix, but more work is required as results need further evaluation.

#### **Secondary Prevention (Cervical Cancer Screening)**

Secondary prevention (early detection and treatment of disease) is the most effective and realistic strategy for the prevention of cervical Cancer. Secondary prevention of Cancer of the cervix refers to early detection and treatment of precursors [high-grade pre-cancerous lesions] of Cancer of the cervix. Early detection of precursors of Cancer of the Cervix is achieved by cervical cancer screening. The point of cervical cancer screening is to screen women into two groups:

 Those women that are more likely to develop cancer of the cervix (the presence of certain pre-cancerous lesions in the cervix of these women indicates that they are more likely to Develop Cancer of the cervix). If these precancerous lesions are identified and treated early, these women will not develop cancer of the cervix.

2) Those women are less likely to develop cancer of the cervix. Because cancer of the cervix has a long latent period and starts with a preinvasive stage that is curable, it is possible to detect the disease early and take necessary steps to prevent progression to life-threatening Incurable disease [13].

## METHODS AND MATERIALS

The study was conducted at Joypurhat govt. Girl's high school in Joypurhat Sadar. The total number of students studying in this school was 733. The study was conducted in 2 classes, class nine and class ten. The number of students studying in this class was 267. A total number of 100 students who met the following inclusion criteria were recruited for this study from January 2018 to December 2019.

#### SAMPLING CRITERIA

#### **Inclusion Criteria**

The study includes adolescent girls who,

- They are in the age group of 15-17 years.
- Are you willing to participate in the study?
- Can read and write English and Bengali.
- Are available at the time of study

#### **Exclusion Criteria**

The analysis excludes adolescent girls who,

- Are not in the age group of 16-20 years
- I cannot read and write English and Bengali.
- Are not available at the time of the study.

## RESULTS

The results of knowledge regarding the prevention of cervical Cancer among adolescent girls in girls high school are described in this chapter.

**Table 1: Age distribution of the respondents** 

Variable	Valid age	Number	Percentage
	14 years	24	24%
	15 years	61	61%
Age	16years	13	13%
	17years	2	2%

Table 1 shows that the majority of the respondents, 61%, were in age group of 15 years, the smallest number of the respondents, 2% were 17 years,

24% were in age group of 14 years, and 13% were in age group of 16 years.

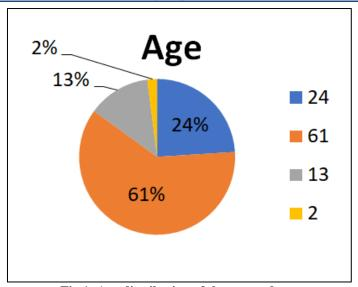


Fig 1: Age distribution of the respondents

**Table 2: Marital status of the respondents** 

Variable	Parameters	Number	Percentage
Marital status	Single	80	80%
	Married	20	20%
	Widow	0	0%

Table 2 shows that the majority of the respondents 80% were single, while 20% were married and 0% was widow.

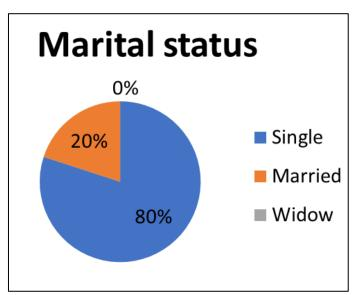


Fig 2: Marital status of the respondents

Table 3: Distribution of Religion of the respondents

Variable	Parameters	Number	Percentage
Religion	Muslim	94	94%
	Hindu	4	4%
	Christian	2	2%
	Buddhist	0	0%

Table 4, Figure 1 shows that the maximum numbers of student respondents 94% were Muslim,

while 4% were Hindu and 2% were Christian in this school.

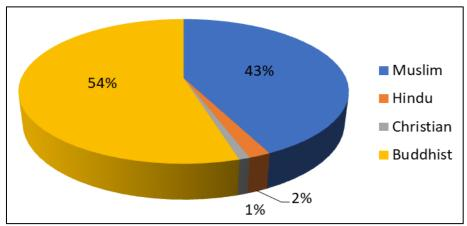


Fig 4: Religion of the respondents

**Table 4: Father's Education of the Respondents** 

Variable	Parameters	Number	Percentage
Father's Education	Illiterate	4	4%
	Read and Write	15	15%
	Primary	14	14%
	Preparatory	15	15%
	Secondary	29	29%
	B.Sc/B.A	23	23%

Table 5 shows that the majority of the student's Father's Education is secondary level 29%, 23%

B.Sc/B.A, Read and Write 15%, Primary 14%, Preparatory 15%, and only 4% are illiterate.

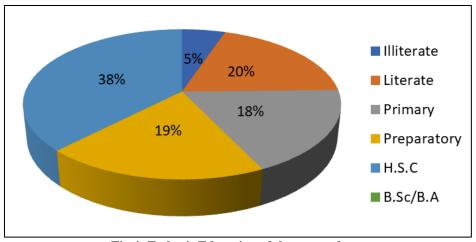


Fig 4: Father's Education of the respondents

**Table 6: Father's Job of the respondents** 

Variable	Parameters	Number	percentage
	Farmer	5	5%
Father's Job	Govt. Employee	40	40%
	Business	51	51%
	Retired	1	1%
	Dead	3	3%

Table 6: shows that the majority of the respondent's fathers are businessmen 51%, 40% are govt. employee, 5% Farmer, 1% retired and 3% is dead.

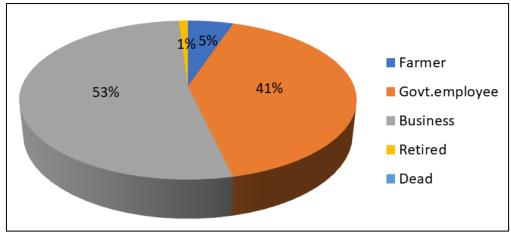


Fig 6: Father's Job of the respondents

**Table 7: Mother's Education of the respondents** 

Variable	Parameters	Number	Percentage		
	Illiterate	5	5%		
	Read and Write	14	14%		
	Primary	30	30%		
Mother's Education	Preparatory	17	17%		
	Secondary	26	26%		
	University/graduate	8	8%		

Table 7 shows that most of the respondent's mothers have primary Education 30%, H.S.C 26%,

university 8%, Preparatory 17%, read and write 14%, and 5% are illiterate.

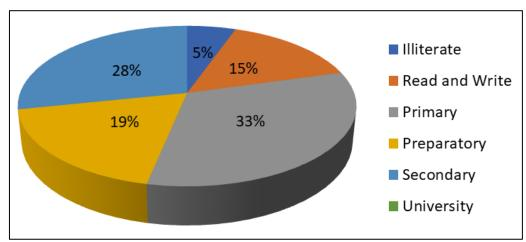


Fig 7: Mother's Education of the respondent

**Table 8: Mother's Job of the respondent** 

Variable	Parameters	Number	Percentage
	Housewife	95	95%
Mother's Job	Govt. Employee	4	4%
	Others work	1	1%

Table 8 shows that the maximum mother of the respondent is a Housewife, only 4% are Govt. employees, and 1% others work.

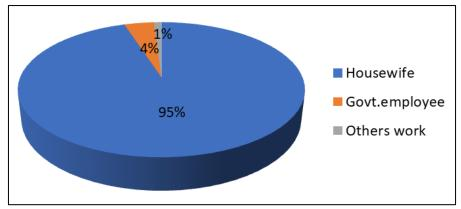


Fig 8: Mother's Job of the respondent

Table 9: Do you hear the term cervical cancer?

Variable			No		
	N	%	N	%	
Do you hear the term cervical cancer?	100	100%	0	0%	

Table 9 shows that 100% of respondents answered yes. That means they heard the term cervical cancer.

Table 10: Do you know who the most vulnerable group to Cervical Cancer is?

Table 10. Do you know who the most value able group to cervical cancer is:						
Variable	Parameters	Yes		No		
Do you know who the most vulnerable group of cervical Cancer is?		N	%	N	%	
	Married women	95	95%	5	5%	
	Unmarried women	32	32%	68	68%	
	Young age girl	39	39%	61	61%	
	Oldest women	41	41%	51	51%	

Table 10 shows the most vulnerable group of cervical Cancer.95% of respondents answered as

married women, 32% were unmarried women, 39% were young age girls, and 41% were oldest women.

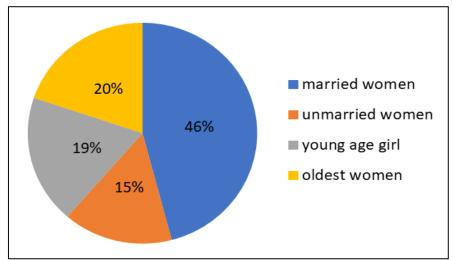


Fig 5: Knowledge about the most vulnerable group of cervical Cancer

Table 11: Do you know what the contributory factors of cervical Cancer are?

Table 11. Do you know what the Co	Table 11. Do you know what the contributory factors of cervical Cancer are:						
Variable	Parameters	Yes	1	No	•		
Do you know what the contributory factors of		N	%	N	%		
cervical Cancer are?	use of IUCD	77	77%	23	23%		
	oral contraceptive pill	17	17%	83	83%		
	Having multiple sexual partners	99	99%	1	1%		
	Use of condom	20	20%	80	80%		

Table 11 shows the question about the knowledge about the contributory factors of cervical Cancer. Respondent answered, use of IUCD, yes-77%

and no-23%,OCP,yes-17% and no-83%,Having multiple sexual partner yes-99% and no-1%,use of condom yes-20% and no-80%.

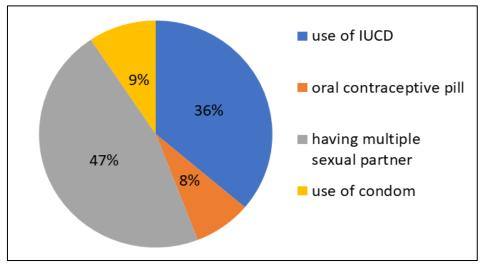


Fig 6: Contributory factor of cervical Cancer

Table 12: Do you know which organisms are responsible for the disease?

Variable			No	
	N	%	N	%
Do you know which organisms are responsible for the disease?	100	100%	0	0%

Table 12 shows that question about the knowledge about which organisms are responsible for the disease. Respondents answered 100% yes. That

means they are known which organisms are responsible for the disease.

Table 13: Do you know what factors are responsible for developing cervical Cancer?

Variable	Yes		No	
	N	%	N	%
Do you know what factors are responsible for developing cervical Cancer?	100	100%	0	0%

Table 13 shows that question about the knowledge of what factors are responsible for

developing cervical cancer. All respondents are answering 100% yes.

Table 14: Do you know what are the risk factors of cervical Cancer?

Variable	Parameters	Yes	}	No	
Do you know what the risk factors of cervical Cancer		N	%	N	%
are?	Obesity	79	79%	21	21%
	Exercise	11	11%	89	89%
	Having multiple sex	96	96%	4	4%
	partner				
	smoking	85	85%	15	15%

Table 14 shows the question about the knowledge of cervical cancer risk factors. Respondents answered obesity, 79%-yes and no-21%, Exercise, yes-

11%, and no-89%, Having multiple sex partners, yes-96% and no-4%, Smoking, yes-85%, and no-15%.

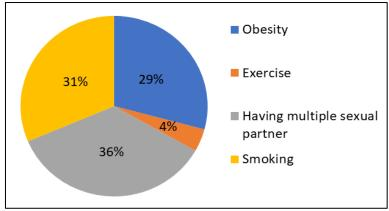


Fig 8: Knowledge about risk factors of cervical Cancer

Table 15: Have any concept about the complication of cervical Cancer?

Variable	Yes		No	
	N	%	N	%
Have you any concept about the complication of cervical Cancer?	100	100%	0	0%

Table 15 shows that questions about the knowledge about the complication of cervical Cancer. 100% of respondents answered yes. That means all

respondents have a concept of the complication of cervical Cancer.

Table 16: Which type of complication may develop in cervical Cancer?

Variable	Parameters	Yes		No	
Do you know Which type of complication may develop in cervical		N	%	N	%
Cancer?	Infertility	27	27%	73	73%
	Fertility	61	61%	39	39%
	Hemorrhage	97	97%	3	3%
	UTI	75	75%	25	25%

Table 16 shows the knowledge about which type of complication may develop in cervical Cancer. 27% of respondents answered yes for infertility, 73%

said no,61% said yes for fertility, 39% said no,97% said yes for hemorrhage, 3% said no,75% said yes for U.T.I., and 25% no.

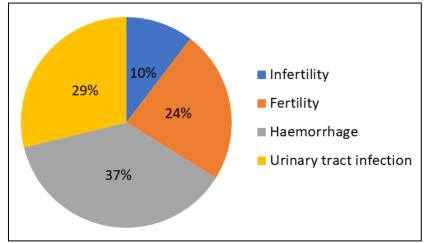


Fig 16: Knowledge about the complication of cervical Cancer

Table 17: Do you have any idea about untreated cervical Cancer?

Variable	Yes		No	
	N	%	N	%
Do you have any idea about untreated cervical Cancer?	100	100%	0	0%

Table 17 shows the knowledge about untreated cervical Cancer. All of the respondents said 100% yes.

Table 18: Have you any concept where treatment should be available?

Variable	Yes		No	
	N	%	N	%
Have any concept of where treatment should be available?	100	100%	0	0%

Table 18 shows the knowledge about where treatment should be available.100% of respondents said yes.

Table 19: What are the preventive measures for cervical Cancer?

Variable	Parameters	Yes		No	
What are the preventive measures for cervical Cancer?		N	%	N	%
	Have fewer sexual partner	64	64%	36	36%
	Maintain personal hygiene	98	98%	2	2%
	Screening test for HPV	67	67%	33	33%
	Avoid early marriage	11	11%	89	89%

Table 19 shows the knowledge about the preventive measure for cervical Cancer. 64% of respondents answered yes for having fewer sexual partners and no 36%,98% of respondents said yes to

maintaining personal hygiene and no 2%,67% of respondents said yes to a screening test for HPV and no 33%,11% respondents said yes and no 89%.

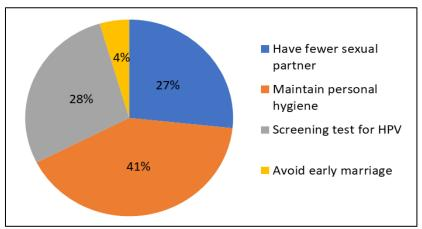


Fig 19: Knowledge about the preventive measure of cervical Cancer

Table 20: Have you received any educational program about cervical Cancer?

Variable	Yes		No	
Have you received any educational program about cervical Cancer?	N	%	N	%
	5	5%	95	95%

Table 20 shows that the knowledge about receiving any educational program about cervical

Cancer. Only 5% of respondents said yes, and 95% of respondents said no.

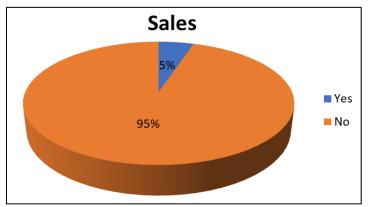


Fig 20: Receive any educational program about cervical Cancer

## **DISCUSSION**

This chapter contains a discussion of this study. The study established students' knowledge regarding the prevention of cervical Cancer. Cervical Cancer is a potentially preventable disease. It is important to be aware of the risk factors, screening techniques, and available diagnostic options, with special attention to managing the pre-invasive disease. Students' knowledge about the most vulnerable group of cervical Cancer (a). Married women, Yes-95% and No-5% (b) Unmarried women, Yes-32% andNo-68% (c) Young age girl, Yes-39% and No-61% (d)Oldest women, Yes-41% and No-59%. Cervical Cancer is a worldwide public health problem [8]. It is the most common gynecological Cancer following breast cancer in developing countries [4].

Knowledge about the contributory factors of cervical Cancer (a) Use of IUCD, Yes-77% and No-23% (b) Oral contraceptive pill, Yes-17% and No-83% (c). Having multiple sexual partners, Yes-99% and No-1% (d) Use of Condom, Yes-80% and No-20%. Several risk factors for cervical cancer have been identified, including sexual intercourse at an early age, early age of first pregnancy, too many births/too frequent birth, low socioeconomic status, poor maintenance of local hygiene, multiple male sexual partners, male sexual partners who themselves have had multiple sexual partners and smoking [14]. knowledge about the risk factors of cervical cancer (a) Obesity, Yes-79% and No-21% (b) Exercise, Yes-11% and No-89% (c) Having a sex partner, Yes-96% and No-4% (d) Smoking, Yes-85%, and No-15%. A lot is not yet known about the exact nature of the role of HPV in the development of Cancer of the cervix. Still, some facts are certain [15]. Knowledge about complications may develop of cervical Cancer. (a) Infertility, Yes-27% and No-73% (b) Fertility, Yes-61% and No-39% (c) Haemorrhage, Yes-97% and No-3% (d) Urinary tract infection, Yes-75% and No-25%. Any sort of unusual or unpleasant smelling vaginal discharge, Discomfort/pain during intercourse, Pain in the pelvic area, Painful or difficult urination [16]. Knowledge about the preventive measure for cervical cancer (a) Has a fewer sexual partner, Yes-64% and No-36% (b) Maintain personal hygiene, Yes-98% and No-2% (c) Screening test for HPV, Yes-67% and No-33% (d) Avoid early marriage, Yes-11%, and No-89%. Frequently occur in younger women (often under 40 year's age) [17]. Infection with HPV is highly prevalent, detected in approximately one-third of American female college students and 8 percent of men between the ages of 15 and 49 years [18].

There are several types of HPV, which vary in their ability to transform the cervical epithelium. Lowrisk varieties, such as types 6 and 11, are commonly associated with either viral condyloma or mild dysplastic changes in cervical epithelium (CIN I), which do not usually progress to invasive disease [19].

## **CONCLUSION**

Cervical Cancer is often preventable disease. Universal screening can potentially decrease the worldwide incidence of Cervical Cancer. Pap-smear screening, followed by colposcopy in appropriate patients, is an effective method for identifying intraepithelial lesions, which can often be treated on an outpatient basis. Patient Education and the provision of resources necessary to perform and interpret Pap smears are important steps toward reducing mortality from this type of Cancer.

## RECOMMENDATION

The following recommendations can be made from the findings of this study:

- 1) All students were provided a special teaching Programme about cervical Cancer.
- 2) Motivation and awareness programs should be emphasized about cervical Cancer.
- The advantage of nurses' knowledge regarding the management of cervical cancer should be made clear to the patients and should be emphasized through T.V., Radio, and News Paper.
- 4) Vaccination programs should also be emphasized.

#### CONFLICTS OF INTEREST

None.

#### **ACKNOWLEDGMENTS**

I am grateful to the authority of the Joypurhat govt. Girl's high school for allowing doing this study. My Supervisor, Research Assistant, and all students of their sincere, voluntary participation.

## REFERENCES

- 1. WORLD HEALTH ORGANIZATION GENEVA. (1988). Cytological screening in the Control of Cancer of the cervix. *technical Guidelines*.
- 2. Achampong, Y., Kokka, F., Doufekas, K., & Olaitan, A. (2018). Prevention of Cervical Cancer. *Journal of Cancer Therapy*, 9(1), 79-88. doi:10.4236/jct.2018.91009
- 3. Omura, G. A., Blessing, J. A., Vaccarello, L., Berman, M. L., Clarke-Pearson, D. L., Mutch, D. G., & Anderson, B. (1997). Randomized trial of cisplatin versus cisplatin plus mitolactol versus cisplatin plus ifosfamide in advanced squamous carcinoma of the cervix: a Gynecologic Oncology Group study. *Journal of Clinical Oncology*, *15*(1), 165-171. doi:10.1200/JCO.1997.15.1.165
- 4. Sankaranarayanan, R., Budukh, A. M., & Rajkumar, R. (2001). Effective screening programmes for cervical cancer in low-and middle-income developing countries. *Bulletin of the World Health Organization*, 79(10), 954-962.

- American Cancer Society. (2005). Information and Resources about for Cancer: Breast, Colon, Lung, Prostate, Skin. https://www.cancer.org
- Saraiya, M., Lee, N. C., Blackman, D., Smith, M. J., Morrow, B., & Mckenna, M. T. (2002). Observations from the CDC: An assessment of Pap smears and hysterectomies among women in the United States. *Journal of women's health & gender-based medicine*, 11(2), 103-109. doi:10.1089/152460902753645245
- 7. KoutskyLA, A. (2002). Pro of Principle Study Investigators. *A controlled trial of a human papillomavirus type16 vaccine.* nEnglJMed, 347(21), 1645-1651. doi:10.1056/NEJMoa020586
- 8. Landis, S. H., Murray, T., Bolden, S., & Wingo, P. A. (1999). Cancer statistics, 1999. *CA: A cancer Journal for Clinicians*, 49(1), 8-31. doi:10.3322/canjclin.49.1.33
- Zagloul, M. C., Hassan, H. E., & Naser, E. G. (2020). Cervical Cancer Knowledge, Attitude, and Practices: Educational Program Management for Female Workers at Port Said University. *International Journal of Studies in Nursing*, 5(3), 1. doi:10.20849/ijsn.v5i3.776
- 10. National Cancer Institute (NCI). (2015). *National Institutes of Health* (*N.I.H.*). https://www.nih.gov/about-nih/what-we-do/nih-almanac/national-cancer-institute-nci
- 11. Nguyen, L., Paulsen, I. T., Tchieu, J., Hueck, C. J., & Saier Jr, M. H. (2000). Phylogenetic analyses of the constituents of type III protein secretion systems. *J. Mol. Microbiol. Biotechnol*, 2(2), 125-144.
- 12. Plummer, M., & Franceschi, S. (2002). Strategies for HPV prevention. *Virus research*, 89(2), 285-293. doi:10.1016/s0168-1702(02)00197-1

- Stone, K. M., Karem, K. L., Sternberg, M. R., McQuillan, G. M., Poon, A. D., Unger, E. R., & Reeves, W. C. (2002). Seroprevalence of human papillomavirus type 16 infection in the United States. *The Journal of infectious diseases*, 186(10), 1396-1402. doi:10.1086/344354
- 14. Christopherson, W. M., Mendez, W. M., Lundin Jr, F. E., & Parker, J. E. (1965). A ten-year study of endometrial carcinoma in Louisville, Kentucky. *Cancer*, *18*(5), 554-558. doi:10.1002/1097-0142(196505)18:5<554::aid-cncr2820180504>3.0.co;2-g
- 15. U.S. (2000). Department of Health and Human Services: Office of Disease Prevention and Health Promotion, Healthy People 2010. *NASNewsletter*, 15(3), 3.
- Program for Appropriate Technology in Health. (2000).
  https://repository.gheli.harvard.edu/repository/1131
- 17. Cramer, D. W., & Cutler, S. J. (1974). Incidence and histopathology of malignancies of the female genital organs in the United States. *American journal of obstetrics and gynecology*, 118(4), 443-460. doi:10.1016/S0002-9378(16)33683-3
- 18. Schneider, S. C. (1988). National vs. corporate culture: Implications for human resource management. *Human resource management*, 27(2), 231-246. doi:10.1002/hrm.3930270207
- 19. Levine, R. U., Crum, C. P., Herman, E. R. I. C., Silvers, D. A. V. I. D., Ferenczy, A. L. E. X., & Richart, R. M. (1984). Cervical papillomavirus infection and intraepithelial neoplasia: a study of male sexual partners. *Obstetrics and gynecology*, 64(1), 16-20.

Cite This Article: Shamima Aktar, Kulsum Akter, Kochi Akther, Shahanara Begum, Rina Akhtar, Tanzina Islam, Hasibul Hasan (2022). Knowledge Regarding the Prevention of Cervical Cancer of Adolescent Girls at Rajshahi Division. *EAS J Nurs Midwifery*, 4(4), 112-123.