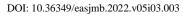
East African Scholars Multidisciplinary Bulletin

Abbreviated Key Title: East African Scholars Multidiscip Bull ISSN 2617-4413 (Print) | ISSN 2617-717X (Online) Published By East African Scholars Publisher, Kenya

Volume-5 | Issue-3 | Mar-2022 |

Original Research Article



OPEN ACCESS

The Comparative Analysis of Risk Profile, Good Corporate Governance, Earning, Capital (RGEC) of PT Bank Artha Graha International Tbk between of 2019 and 2020

Muhammad Laras Widyanto*

Universitas Mercu Buana, Jakarta, Indonesia

Article History Received: 23.05.2021 Accepted: 29.06.2021 Published: 20.03.2022

Journal homepage: https://www.easpublisher.com



Abstract: This study aims to determine the difference in the soundness of Bank PT Artha Graha International Tbk in 2019 and 2020. The method used is RGEC with the Wilcoxon test analysis tool. Based on the research results that there is no difference in the performance of Artha Graha International bank between 2019 and 2020, but it is not constant because there is no significant increase is Return on Assets (ROA) and no significant decrease in performance with the ratio, namely Non Performing Loan (NPL), Loan to Deposit Ratio (LDR), Net Interest Margin (NIM) and Capital Adequary Ratio (CAR), and 1 (one) ties performance is Good Corporate Governance (GCG).

Keywords: Bank Health and Risk profile, Good Corporate Governance, Earning, Capital (RGEC).

Copyright © 2021 The Author(s): This is an open-access article distributed under the terms of the Creative Commons Attribution 4.0 International License (CC BY-NC 4.0) which permits unrestricted use, distribution, and reproduction in any medium for non-commercial use provided the original author and source are credited.

INTRODUCTIONS

An healthy bank is a bank that can perform its functions properly. In other words, a healthy bank is a bank that is able to keep and maintain the trust of the community, can do the intermediary function, it can help smooth the payment as well as traffic can be used by the Government in carrying out a wide range of its policies, especially monetary policy.

PT Bank Artha Ghara International Tbk as a private bank located in Indonesia whose shares are sold on the Indonesian stock exchange, Bank artha Ghara international in 2019 received several awards as listed below.

Based on data from PT Bank Artha Graha International Tbk of 2019 have award that are "On February 22, 2019, PT Bank Artha Graha Internasional, Tbk successfully won the Indonesia Corporate Secretary " Corporate Communication Award IV 2019 for the Gold Category which was held by Economic Review Magazine. On May 16, 2019, PT Bank Artha Graha Internasional, Tbk was awarded Rank III for Conventional Commercial Banks held by Infobank Magazine. On May 16, 2019, PT Bank Artha Graha Internasional, Tbk was awarded Rank III Savings -Conventional Commercial Bank which was held by Infobank Magazine. On 23 August 2019, PT Bank Artha Graha Internasional, Tbk managed to get a Rank II award for The Best Indonesia GCG Implementation - 2019, Category: Public Bank Company - BUKU II held by Economic Review Magazine "(Bank Artha Graha Internasional, 2019).

Assessment results show that: (1) the level of bank health in terms of the risk profile aspects of 2016 to 2019 are in the good category (2) the level of bank health in terms of Good Corporate Governance in 2016 - 2019 are at a healthy composite value (3) health level banks in terms of Earnings in 2016 to 2019 both categories with the efforts of the bank to increase income (4) the soundness of the bank in terms of Capital in 2016 - 2019 classified as healthy (5) assessment of the soundness of the bank is still in the good category and the bank continues to improve performance to face the risks faced in the future.(Istia. C. E. 2020). The result are not difference significant between the Performance Ratio of Bank HSBC in 2018 and Performance Ratio of Bank HSBC in 2017. (Rosdiana. R, 2019). The results is BPD Riau dan Kepulauan Riau performance bank between 2017 and 2018 is not difference. (Faizal H & Sari. A, 2019). The Bank's Health Level in terms of RGEC at Sharia Commercial Banks in the period of 2013, 2014, and 2015 are in healthy criteria, so it is considered very capable of facing significant negative impacts from changes in business conditions and other external

factors. (Kusnanto 2018). Regarding the soundness of banks at Bank Mandiri, BRI and BNI for the period 2011 - 2015, the risk profile on the credit risk aspect is measured by the NPL (Non Performing Loan) ratio, the liquidity risk aspect is measured by the LDR (Loan to Deposit) ratio. Ratio), GCG consists of 11 aspects of assessment, Earning is measured by the ratio of ROA and NIM, Capital is measured by CAR. The results showed that the three general banks were in good health, although there were some aspects of the assessment that were still in a fairly good level of health. (Maecellina & Imam, 2018). BNI bank period 2013 - 2017 using NPL, LDR as risk assessment indicators, the results of the analysis state that credit risk management is in a healthy condition so that the bank's ability to manage credit is still quite good (Marganingsih, 2018). The study on the soundness of banks at Bank Negara Indonesia for the period 2013 -2017, risk profile using LDR and NPL ratios, GCG, earnings ratios using ROA and CAR on capital revealed that the assessment of BNI's soundness level shows the predicate bank soundness in accordance with the standards set by Bank Indonesia (Nufus Muchtar & Triyanto, 2019). The research results show that there is no difference between the financial performance of Bank Jatim in year 2018 and year 2019. (Kurniawati. S, 2021)

2. MATERIALS AND METHODS

A. Bank Health

According to Budisantoso and Nuritmo (2016), bank health is the ability of a bank to carry out banking operations normally and is able to fulfill all its obligations properly in ways that are in accordance with applicable banking regulations.

B. RGEC (**Risk Profile, Good Corporate** Governance, Earning and Capital) **1. Risk Profile**

Assessment of risk profile factors is carried out with an assessment of inherent risk and the quality of risk management implementation, in the bank's operational activities on 8 (eight) risks, as follow:

a. Credit Risk

Credit risk is the risk due to failure of the debtor and / or other parties to fulfill obligations to the bank. Credit risk generally exists in all bank activities whose performance depends on the performance of the counterparty, issuer, or borrower (borrower).

The credit ratio is calculated using the Non Performing Loan (NPL) ratio. Non-Performing Loan (NPL) is the ratio used to calculate the percentage of total non-performing loans faced by banks. NPL can be formulated as follows:

NPL = Non-Performing Credit /Total Credit x 100% (Source: Bank Indonesia: SE No 13/24 / DPNP / 2011)

Non-performing loans are all non-bank third party loans with a collectibility of substandard,

doubtful, and loss. Total credit is credit to non-bank third parties.

b. Market Risk

Market risk is the risk in the balance sheet and off-balance sheet positions, including derivative transactions, due to changes in market conditions, including the risk of changes in option prices. Market risk includes, among others, interest rate risk, exchange rate risk, equity risk and commodity risk. The position coverage of the trading book and banking book refers to the provisions of Bank Indonesia regarding the minimum capital requirement by taking into account market risk.

c. Liquidity Risk

Liquidity risk is the risk due to the inability of the bank to meet its obligations due from cash flow funding sources, and / or from high quality collateralized liquid assets, without disrupting the activities and financial condition of the bank. The liquidity ratio is calculated using the Loan to Deposit Ratio (LDR) ratio. Loan to Deposit Ratio (LDR) can be formulated as follows:

LDR = Total Credits/Third Party Fund x 100% (Source: Bank Indonesia: SE No 13/24 / DPNP / 2011)

d. Operational Risk

Operational risk is the risk due to inadequacy and / or malfunctioning of internal processes, human error, system failure, and / or external events that affect bank operations. Sources of operational risk can be caused by, among others, human resources, processes, systems and external events.

e. Legal Risk

Legal risk is the risk that arises as a result of legal claims and / or weaknesses in juridical aspects. This risk may also arise due to, among other things, the absence of the underlying laws and regulations or the weaknesses of the engagement, such as not fulfilling the validity of the contract or insufficient collateral.

f. Strategic Risk

Strategic risk is the risk due to the bank's inaccuracy in making decisions and / or implementing strategic decisions as well as failure to anticipate changes in the business environment.

g. Compliance Risk

Compliance risk is the risk that arises as a result of a bank not complying with and or not implementing the prevailing laws and regulations.

h. Reputation Risk

Reputation risk is the risk due to a decrease in the level of stakeholder trust that comes from negative perceptions of the bank.

According to Prastyananta, et al (2016) of the eight risks that exist only using two risks, namely

liquidity risk (LDR) and credit risk (NPL)because both of them have clear criteria in their ranking as well the measurement is done with a quantitative approach. Regarding the risk profile aspect, it can be seen in two indicators namely liquidity risk in LDR and credit risk in NPL (Alawiyah, 2016).

2. Good Corporate Governance (GCG)

Based on Bank Indonesia Circular Letter No.15 / 15 / DPNP / 2013 concerning the implementation of Good Corporate Governance for commercial banks, it states that banks are required to carry out their business activities based on the principles of GCG to protect the interests of stakeholders, improve compliance with laws and regulations. applicable invitation and ethical values generally accepted in the banking industry. Good Corporate Governance (GCG) According to Bank Indonesia regulation data number 15/15 / DPNP / 2013, the bank soundness level from the GCG factor has the following priority scales:1 = very healthy, 2 = healthy, 3 = quite healthy, 4 = less healthy, 5 = unhealthy (Bank Indonesia, 2013).

3. Earning

According to Kasmir (2017) states that profitability is an aspect used to measure a bank's ability to increase profits. Earning or profitability is a measure of the level of income, in calculating earnings the following formula is used:

a. Return on Asset (ROA)

ROA = Profit before tax / Average Total Assets X 100% (Source: Bank Indonesia SE No13 / 24 / DPNP / 2011)

b. Net Interest Margin (NIM)

NIM = Net interest income / Average Earning Assets X 100% (Source: Bank Indonesia SE No 13/24 / DPNP / 2011)

4. Capital

According to Suhardjono (2019) CAR is "capital adequacy which shows the bank's ability to maintain adequate capital and the ability of bank management to identify, measure, increase, and control risks that arise that can affect a large amount of bank capita (Suhardjono, 2017).

CAR = Risk Weighted Capital / Assets X 100% (Source: Bank Indonesia SE No 13/24 / DPNP / 2011)

3. RESULTS AND DISCUSSION Bank Profile

Bank Artha Graha Internasional domiciled in South Jakarta was originally established under the name PT Inter-Pacific Financial Corporation based on Deed No. 12 dated September 7, 1973, drawn up before Bagijo, SH, successor of Eliza Pondaag, SH, at that time Notary in Jakarta, with the scope of business as a non-bank financial institution, which has been approved by the Minister of Justice of the Republic of Indonesia with Decree Number YA5 / 2/12 dated January 3, 1975, and has been announced in the State Gazette of the Republic of Indonesia Number 6 dated January 21, 1975 Supplement Number 47.

On 23 August 1990, PT Inter-Pacific Financial Corporation listed its shares on the Jakarta Stock Exchange and the Surabaya Stock Exchange.

Based on Deed Number 67 dated May 19, 1992, drawn up before Adam Kasdarmadji, SH, at that time a Notary in Jakarta, and announced in the State Gazette of the Republic of Indonesia Number 10 dated February 2, 1993 Supplement Number 591, PT Inter-Pacific Financial Corporation changed its name to PT Inter-Pacific Bank. On February 24, 1993, PT Inter-Pacific Bank obtained a business license as a commercial bank with the Decree of the Minister of Finance of the Republic of Indonesia Number 176 / KMK.017 / 1993.

Based on Deed No. 44 dated June 13, 1997 in conjunction with Deed No. 8 dated January 15, 1998, both were drawn up before Sri Nanning, SH, at that time Notary in Jakarta, and have been published in the State Gazette of the Republic of Indonesia Number 70 dated September 1, 1998 Supplement Number 5056, PT InterPacific Bank changed its name to PT Bank Inter-Pacific, Tbk.

On April 9, 1999, PT Bank Inter-Pacific, Tbk filed an application for the delisting of shares on the Surabaya Stock Exchange, and on April 19, 1999, the Surabaya Stock Exchange gave its approval for the request to cancel the listing.

On April 14, 2005, PT Bank Inter-Pacific Tbk signed the Deed of Merger Number 17, drawn up before Imas Fatimah, S.H., at that time Notary in Jakarta, where PT Bank Artha Graha merged into PT Bank Inter-Pacific Tbk. The merger has received permission from Bank Indonesia Number 7/32 / KEP. GBI / 2005 dated 15 June 2005, and became effective on 11 July 2005.

Based on Deed Number 27 dated July 12, 2005, drawn up before Imas Fatimah, S.H., at that time a Notary in Jakarta, and had obtained permission from Bank Indonesia by Decree of the Governor of Bank Indonesia Number 7/49 / KEP. GBI / 2005 dated 16 August 2005, PT Bank Inter-Pacific Tbk changed its name to Bank Artha Graha Internasional which was announced in the State Gazette of the Republic of Indonesia Number 101 dated 19 December 2006, Supplement Number 13128. (arthagraha.com)

Bank Performance

Table-1: PT Bank Artha Graha International Tbk Performance					
Performance Ratio	2019 (%)	2020 (%)			
1. Risk Profile					
a. Non Performing Loan (NPL)	4.25	3.14			
b. Loan to Deposit Ratio (LDR)	68.29	48.79			
2. Good Corporate Governance (GCG)	200	200			
3. Earning					
a. Return on Asset (ROA)	-0.3	0.11			
b. Net Interest Margin (NIM)	4.77	2.99			
4. Capital					
Capital Adequacy Ratio (CAR)	18.55	16.37			

Table-1: PT Bank Artha Graha International Tbk Performance

Source: Otoritas Jasa Keuangan (2019, 2020)

A. RESULT Statistic Test Result

Case Processing Summary							
		Cases					
Year		Valid		Missi	ng	Total	
		Ν	Percent	Ν	Percent	Ν	Percent
Performance	Year 2019	6	100.0%	0	0.0%	6	100.0%
	Year 2020	6	100.0%	0	0.0%	6	100.0%
		0		· 0D0	20.00		

Source: Data processing SPSS 26.

The sample of Artha Graha Bank on 2019 and 2020 is 100 % valid.

Table-3: D	escriptives	Test
------------	-------------	------

	Year			Statistic	Std. Error
Performance Year 2019		Mean	1630.5000	1073.51832	
		95% Confidence Interval for	Lower	-1129.0667	
		Mean	Bound		
			Upper	4390.0667	
			Bound		
		5% Trimmed Mean	1432.4444		
		Median	451.0000		
		Variance		6914649.500	
		Std. Deviation		2629.57211	
		Minimum	-3.00		
		Maximum	6829.00		
		Range		6832.00	
		Interquartile Range		2949.25	
		Skewness		2.144	.845
		Kurtosis		4.665	1.741
Year 2020	Mean	1223.3333	768.83595		
	95% Confidence Interval for	Lower	-753.0224		
	Mean	Bound			
		Upper	3199.6890		
			Bound		
		5% Trimmed Mean	1087.5926		
		Median	306.5000		
	Variance	3546652.267			
	Std. Deviation	1883.25576			
	Minimum	11.00			
	Maximum	4879.00			
	Range	4868.00			
	Interquartile Range	2294.75			
		Skewness		2.000	.845
		Kurtosis	3.950	1.741	

The mean on 2019 of 1,630.5000 and 2020 of 1,233.333 with standard error on 2019 of 1073.51832 and 2020 of 768.83595.

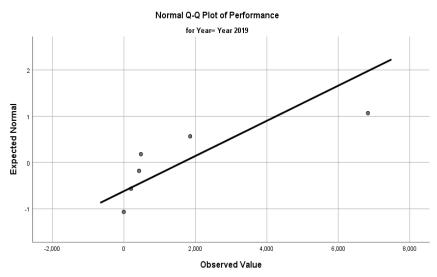
Tests of Norma	ality						
		Kolmogor	Kolmogorov-Smirnov ^a		Shapiro-W	/ilk	
	Year	Statistic	df	Sig.	Statistic	df	Sig.
Performance	Year 2019	.336	6	.033	.684	6	.004
	Year 2020	.352	6	.019	.705	6	.007

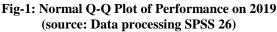
Table-4: Normality Test

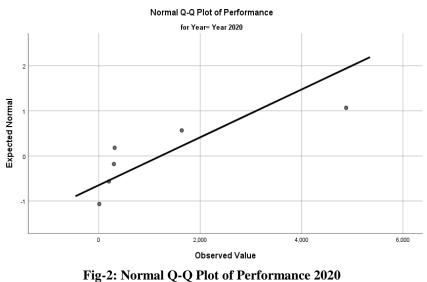
a. Lilliefors Significance Correction Source: data processing SPSS 26

The distribution of data is not normal. With the Normal plot as below.

Normal Q-Q Plots







(source: Data processing SPSS 26)

In connection with the data is not normally distributed because the value of sig is less than 0.05,

then for the different tests carried out using the Wilcoxon test

Wilcoxon Signed Ranks Test

Ranks				
		Ν	Mean Rank	Sum of Ranks
Performance 2020 -	Negative Ranks	4 ^a	3.50	14.00
Performance 2019	Positive Ranks	1 ^b	1.00	1.00
	Ties	1 ^c		
	Total	6		

Table-5: Wilcoxon Signed Ranks Test

a. Performance 2020 < Performance 2019

b. Performance 2020 > Performance 2019

c. Performance 2020 = Performance 2019

Source: Data processing SPSS 26

Based on table 4 that negative rank are 4 sample with mean rank of 3.50 and sum of ranks of 14.

and positive rank is 1 sample with mean rank of 1 and sum of ranks of 1, and 1 ties.

Table-6: Test Stastics of Wilcoxon				
Test Statistics ^a				
	Performance 2020 -			
	Performance 2019			
Ζ	-1.753 ^b			
Asymp. Sig. (2-tailed)	.080			
XX 714				

a. Wilcoxon Signed Ranks Testb. Based on positive ranks.Source: Data processing SPSS 26

The Table of Test statistic show that asymp. sig (2-tailled) is 0.08 is lager than 0.05 the mean is that is not had difference performance of Bank Artha Graha International between 2019 and 2020.

B. DISCUSSION

Based on the result of the study that there was no difference in the performance of Artha Graha International bank between 2019 and 2020, but it was not constant because there was a slight decrease and a slight increase that was not significant, there are 4 (four) negative rank data which means there is a decrease in performance in the ratio, namely is Non Performing Loan (NPL), Loan to Deposit Ratio (LDR), Net Interest Margin (NIM) and Capital Adequacy Ratio (CAR), 1 (one) sample positive rank which mean 1 (one) an increasing in performance ratio is Return on assets (ROA), and 1 (one) sample ties is Good Corporate Governance (GCG).

The result that there was no difference, which is in line with the results of research by Rosdiana R, (2019), Faizal H & Sari A (2019) and Kurniawati S, (2021).

4. CONCLUSION AND RECOMMENDATIONS Conclusion

Based on the discussion is no difference in the performance of Artha Graha International Bank between bank performance of 2019 and bank performance of 2020, but not constant because increase in risk profile means an increase in performance on risk factors, a constant ratio of good Corporate Governance (GCG) while a decrease in profitability means a decrease in profitability performance (namely Net Interest Margin (NIM)) on the other hand, earnings increase in return on asset (ROA), the capital ratio experienced a decline (namely the Capital Adequacy Ratio).

Recommendation

Based on conclusion, Bank Artha Graha International is expected to improve performance on the ratio of Net Interest Margin (NIM) and Capital Adequacy Ratio (CAR).

5. REFERENCES

- 1. Alwiyah T. (2016). Analisis Penilaian Tingkat Keehatan Bank Dengan Menggunakan Metode RGEC Pada Bank Umum BUMN Yang Terdaftar Di Bursa Efek Indonesia Tahun 2012-2014, Jurnal Pendidikan Dan Ekonomi, 5(2), 114-123.
- 2. Bank Artha Graha Internasional. (2019). www arthagraha.com/berita.
- 3. Bank Artha Graha International. www.arthagraha.com/Sejarah
- 4. Bank Indonesia, 2011, Surat Edaran Nomor 13/24/DPNP Tentang Penilaia Tingkat Kesehatan Bank Umum. www.bi.go.id/peraturan/perbankan
- 5. Bank Indonesia. (2013). Surat Edaran Bank Indonesia No 13/15/DPNP/2013 tentang Pelaksanaan Good Corporate Governance pada Bank Umum. www.bi.go.id/peraturan/perbankan

- 6. Budisantoso, T & Nuritmo. (2016). Bank dan Lembaga Keuangan Lain, Jakarta : Salemba Empat.
- Christian, F. J., Tommy, P., & Tulung, J. (2017). Analisis Kesehatan Bank Menggunakan Metode RGEC di BRI dan Bank Mandiri. Jurnal EMBA, 5(2), 530-540
- Faizal H & Sari A. (2019). Comparative Analysis of Bank Performance in 2017 - 2018(Cases at BPD Riau dan Kepulauan Riau), East African Scholars Multidisciplinary Bulletin, 2 (11) 354-358
- Istia, C. E. (2020). Analisis Tingkat Kesehatan Bank Pada PT. Bank Negara Indonesia (Persero) Dengan Menggunakan Metode RGEC., Jurnal Ilmiah Ekonomi Bisnis, 25 (2), 143 - 156.
- 10. Kasmir. (2017). Manajemen Perbankan Edisi Revisi, Jakarta: PT Raja Grafindo Persada
- Kurniawati, S. (2021). Analysis of the Financial Performance of Local Government-Owned Bank between Year 2018 and Year 2019 (Case Study at PT Bank Jatim Tbk) East African Scholars Journal of Economics, Business and Management, 4 (1), 19 -23
- Kusnanto. A. (2017). Metode Risk Profile, Good Corporate Governance, Earning, Capital (RGEC) sebagai Instrumen Pengukur Tingkat Kesehatan Perbankan Syariah di Indonesia, Jurnal Administrasi Bisnis, 6 (2). September 2017. 124-136.
- 13. Marcellina, W., A. & Imam, W. S. (2018). Analisis kesehatan bank pada bank BUMN Indonesia

menggunakan metode RGEC pada BRI, BNI, dan Bank Mandiri periode 2011-2015. Prosiding International conference on Information Technology and Business (ICITB), hlm. 70-76.

- Marginingsih, R. (2018). Analisis tingkat kesehatan bank dengan menggunakan metode RGEC pada PT Bank Negara Indonesia (Persero) Tbk Periode 2013-2017. Moneter, 5(2), 131-138.
- Nufus, K., Muchtar, A., & Triyanto, F. (2019). Analisis tingkat kesehatan bank dengan metode RGEC (Studi kasus PT. Bank BNI, Tbk). Inovasi, 6(1), 74-93.
- 16. Otoritas Jasa Keuangan. (2020). Laporan Perbankan:Laporan Rasio Keuangan PT Artha Graha International 2019. www.ojl.go.id
- 17. Otoritas Jasa Keuangan. (2021). Laporan Perbankan: Laporan Rasio Keuangan PT Artha Graha International 2020. www.ojk.go.id
- Prastyananta F, Saifi. M, & NP Endang. MGW. (2016). Analisis Menggunakan Metode RGEC (Risk Profile, Good Corporate Governance, Earning, Capital) Untuk Mengetahui Tingkat Kesehatan Bank (Studi Kasus Pada BankUmum Yang Terdaftar Di BEI Periode 2012-2014). Jurnal Administrasi Bisnis (JAB), 35 (2), 68-76
- Rosdiana R. (2019). Comparative Analysis of PT Bank HSBC Indonesia Financial Performance between 2017 and 2018, Saudi Journal of Humanities and Social Sciences, 4(7): 449-454
- 20. Suharjono. M. K. (2019). Manajemen Perbankan Teori dan Aplikasi. Yogyakarta : BPFE.

Cite This Article: Muhammad Laras Widyanto (2021). The Comparative Analysis of Risk Profile, Good Corporate Governance, Earning, Capital (RGEC) of PT Bank Artha Graha International Tbk between of 2019 and 2020. *East African Scholars Multidiscip Bull*, 5(3), 36-42.